




FOR LEASE



36-11 47TH AVENUE

LONG ISLAND CITY, NY 11101

Prime LIC Warehouse at **Bridge/Tunnel** and Subway!

10,000 Sq. Ft. Building for Lease. Access for Large Trucks from Dock and Drive-In.

Warehouse / Industrial



SQUARE FOOT

10,000 RSF



ZONING

M1-4



CLEAR HEIGHT

16′

PARCEL ID

225

BLOCK



1 INTERIOR DOCK

LOADING

1 DRIVE-IN DOOR



LOT


PRICE

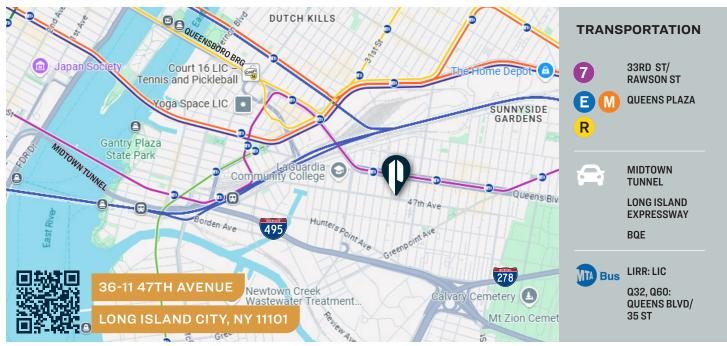
718-784-8282 / PINNACLERENY.COM

Property Overview

Features

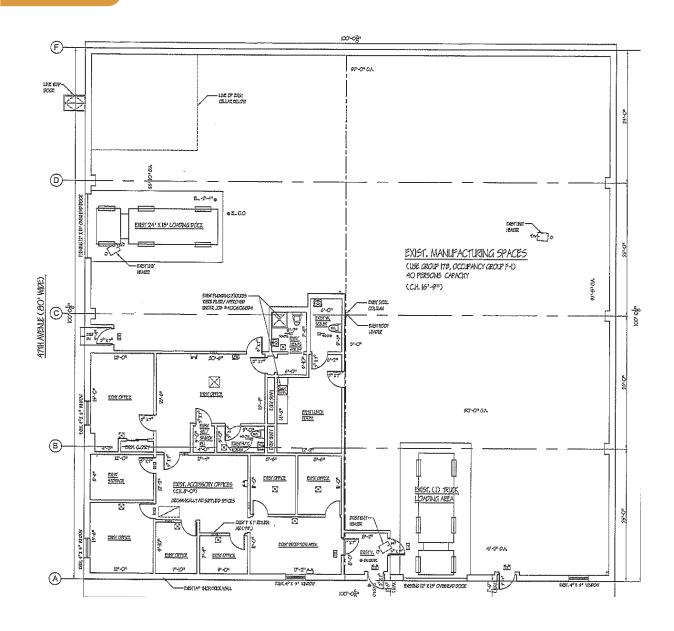
- 10,000 Sq. Ft. Warehouse
- 16' Ceiling Height
- · Loading Dock with Trailer Access
- 1 Drive-In Door
- Corner Property with Access from Two Streets
- Wide Street
- · Finished A/C Offices
- Gas Heat
- Can be Leased in Conjunction with Adjacent Properties for a Total of 15,000-20,000 Sq. Ft.







FLOOR PLAN





34-07 Steinway Street, Suite 202 Long Island City, NY 11101 718-784-8282 pinnaclereny.com

FOR MORE INFORMATION ABOUT THIS PROPERTY CONTACT EXCLUSIVE AGENTS:



BRENDAN BURKE
Associate Broker
bburke@pinnaclereny.com
718-371-6403



JAMES EGE
Salesperson
jege@pinnaclereny.com
718-371-6423



PAUL BRALOWER
Associate Broker
pbralower@pinnaclereny.com
718-371-6402