

**EXCLUSIVE LISTING** 





15-30 130TH STREET

# Premium Industrial Building

14,500 Sq. Ft. with High Ceilings

Warehouse / Industrial / Office	
SQUARE FT. 14,500 RSF	<b>D D D D D D D D D D</b>
18' - 27'	PARCEL ID 4116 BLOCK
2 Drive-in Doors	<b>6</b>

### PRICE

### **Upon Request**

### 718-784-8282 / PINNACLERENY.COM

## **Property Overview**

### **Features**

- 14,500 Sq. Ft. Building
- 12,000 Sq. Ft. Warehouse
- 27' Ceilings
- 2,500 Sq. Ft. 2nd Floor Office
- 2 Drive -In Doors
- Gas Heat
- Heavy Power
- Locker Room
- Kitchenette

### TRANSPORTATION



WHITESTONE BRIDGE WHITESTONE EXPRESSWAY **THROGS NECK BRIDGE** LIE/CROSS ISLAND



MTA Bus Q25: 127 ST/20 AVE Q20A: 20 AVE/131 ST

## 15-30 130TH STREET

**COLLEGE POINT, NY 11356** 




SCAN FOR **VIDEO TOUR** 






34-07 Steinway Street, Suite 202 | Long Island City, NY 11101 718-784-8282 / PINNACLERENY.COM







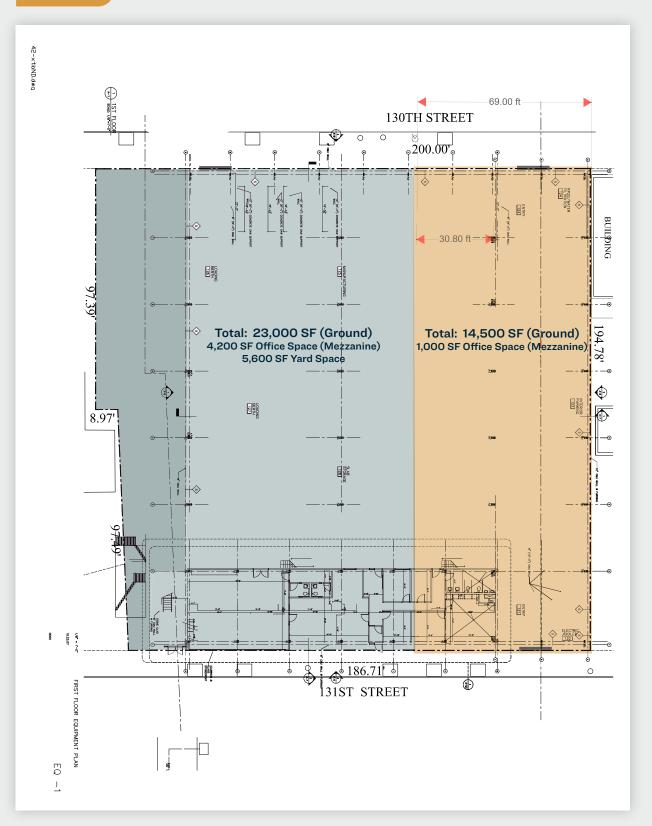






34-07 Steinway Street, Suite 202 | Long Island City, NY 11101 718-784-8282 / PINNACLERENY.COM

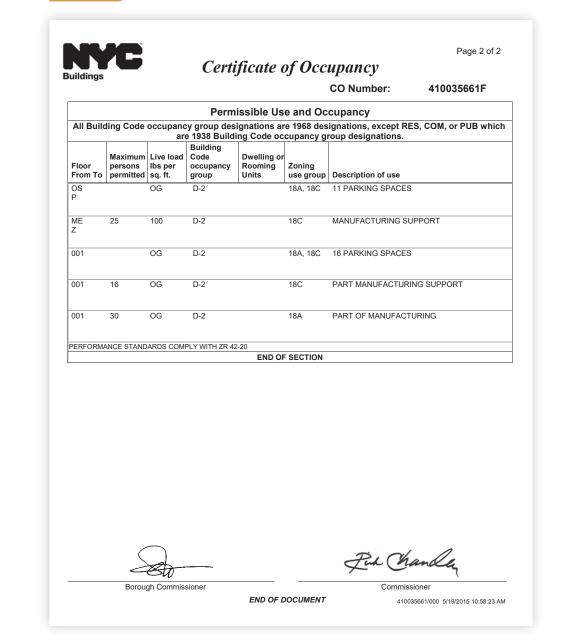
SURVEY





34-07 Steinway Street, Suite 202 | Long Island City, NY 11101 718-784-8282 / PINNACLERENY.COM







34-07 Steinway Street, Suite 202 Long Island City, NY 11101 718-784-8282 **pinnaclereny.com** 

### FOR MORE INFORMATION ABOUT THIS PROPERTY CONTACT EXCLUSIVE



GEORGE MARGARONIS Partner gmargaronis@pinnaclereny.com

JAMES EGE Salesperson jege@pinnaclereny.com 718-371-6423

718-784-8404







JOHNNY ZOU Salesperson jzou@pinnaclereny.com 718-371-6399